

### **Product Description**

LF-GOE050YF/YE is a 50W LED driver owning 2 versions: 0-10V/PWM/Rx dimmable version LF-GOE050YF & non-dimmable version LF-GOE050YE. Its rated input voltage ranges from 100 to 277Vac; voltage limit: 90-305Vac. This driver features new casing design and is suitable for street light, tunnel light and various lighting projects. Besides, it has all-round protections, including surge protection, over voltage protection, short circuit protection and over temperature protection, which greatly improves the product stability. There is a potentiometer on the side that helps to adjust the output current (power) of the driver.

### Features

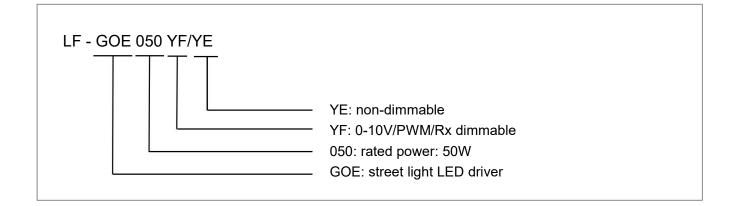
- High efficiency up to 89%
- Output current adjustable via potentiometer
- 0-10V/PWM/Rx dimmable (YF)
- Surge protection: L-N 6kV, L/N-GND 10kV
- All-round protections: over temperature protection, over voltage protection, short circuit protection + IP67
- Flicker index <30%
- 5-year warranty (please refer to the warranty description)

## Applications

- Street light
- Tunnel light



### **Product Naming**





# **Electrical Characteristics**

Full Model Number		LF-GOE050YF	LF-GOE050YE		
Output		30-54Vdc (LED)			
	Output Voltage	27-54Vdc (LED) for CCC certified only			
	Output Current	600mA-1400mA (the potentiometer is beside the mark of IO ADJ)			
	Output Power	50W max @100~277Vac			
	Linear Adjustment Rate	±5% @full load			
	Load Adjustment Rate	±8% @full load			
	Temperature Drift	±5% @Ta-40℃~+60℃			
	Start-up Time	120Vac <1S; 230Vac <0.5S			
	Input Voltage	100~277Vac (voltage limit: 90-305Vac), 141~391Vdc			
	Input Current	0.8A max.			
	Power Factor	≥0.97/120Vac; ≥0.95/230Vac; ≥0.9/277Vac @54Vdc 926mA			
Input	THD	≤15%/120Vac; ≤15%/230Vac; ≤20 <sup>0</sup>	%/277Vac @54Vdc 926mA		
	Efficiency	≥89%/120Vac; ≥89%/230Vac; ≥89°	%/277Vac @54Vdc 926mA		
	In-rush Current	<80A/700uS @230Vac			
	Standby Power Consumption	≤2W			
Protection	Open Circuit Protection	Open-circuit voltage ≤60Vdc			
Characteristics	Short Circuit Protection	Hiccup mode (auto-recovery)			
Environment Descriptions	Working Temperature	-40℃~+60℃			
	Working Humidity	0-95%RH (no condensation)			
	Storage Temperature/	-40 $^\circ$ C ~+80 $^\circ$ C (six months under class I environment);			
	Humidity	0-95%RH (no condensation)			
	Atmospheric Pressure	86~106kPa			

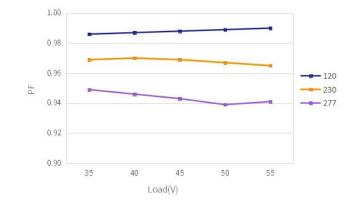


	Certification	UL, FCC			
Safety and Electromagnetic Compatibility	Withstanding Voltage	I/P-O/P: 3.75kVac, <5mA 60S; I/P-FG: 1.6kVac, <5mA 60S;			
		O/P-FG: 0.5kVac, <5mA 60S			
	Insulation Resistance	I/P-O/P: 500VDC, >100MΏ			
	Safety Standard	UL8750			
	EMI	FCC Part 15			
	EMS	Complies with IEC61000-4-2, 3, 4, 5 (DM 6kV, CM 10kV), 6, 8, 11, 12			
	IP Rating	IP67			
Others	RoHS	RoHS 2.0 (EU) 2015/863			
	Warranty	5 years (Tc ≤79°C)			
	1. It is recommended that customer should install protection devices for surge, for over				
	voltage and for undervoltage to ensure safety before connecting to electricity.				
	2. As an accessory, the LED driver is not the only factor determining the EMC performance of				
	the LED light fixture. The structure and the wiring of the light fixture are also relevant. Thus it's				
Remarks	strongly recommended the LED light fixture manufacturer re-confirms the EMC of the whole				
	LED light fixture.				
	3. It is suggested that user use slotted screwdriver or Philips to adjust the output current of				
	LED driver in case that the potentiometer is damaged. (the screwdriver should have good				
	insulation at the head, body and handle, and the screwdriver with a 2mm head is well-advised				
	as well. What's more, please pay attention that the intensity of torque not exceed 0.5KN.m).				
	4. The total output power of the light fixture should NOT exceed the maximum rated output				
	power of the driver. 🛆				
	1				

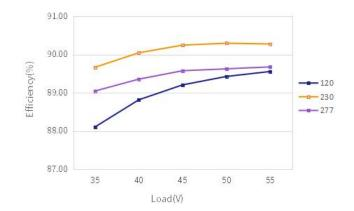


# **Characteristic Curves**

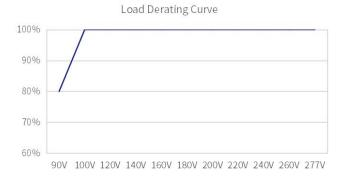
### PF Curve



#### Efficiency Curve



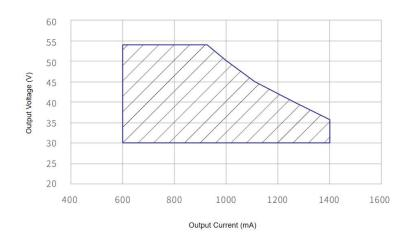
### Load Derating Curve



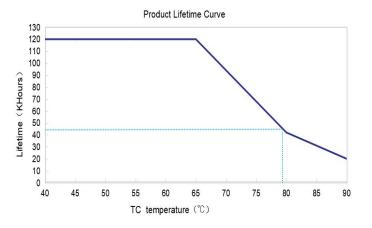




#### Power Curve

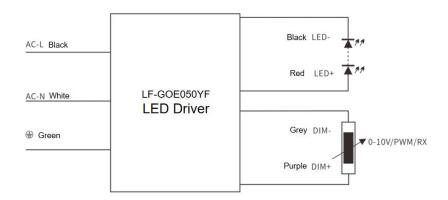


#### Lifetime Curve



# **Dimming Instructions**

**Dimming Diagram** 



## 0-10V, PWM & RX Dimming Operations

- Connect the 0-10V, PWM or Rx signal to the DIM terminal.
- In 0-10V dimming mode, when the input voltage is less than 0.3V, the light turns off; when it's more than 0.5V, the light turns on.
- Minimum dimming depth of 0.5-10V: 10%
- PWM dimming depth: 10% (typical value)
- PWM signal requirement : 400-3000 (Hz); amplitude: 10(V)
- Rx range: 0-100KΩ

20% 10% 0%

0K 10K

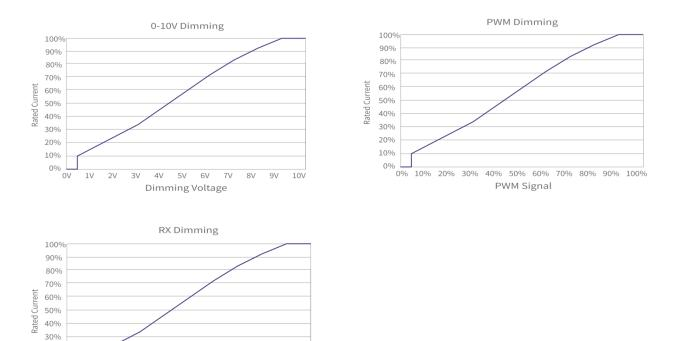
20K 30K

40K 50K 60K 70K 80K

**Dimming Resistance** 

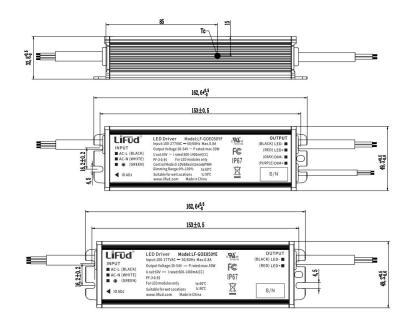
90K 100K

• DIM+/- (no signal connection): 100% rated current





# Structure & Dimensions (unit: mm)



Input			Output			Dimming		
Wire			Wire			Wire		
Length	Peeled	Tinned	Length	Peeled	Tinned	Length	Peeled	Tinned
(mm)	(mm)	(mm)						
300	40	10	220	36	6	200	40	10

Input wire: 3\*18AWG Ø7.8±1mm; dimming wire: 2\*22AWG Ø5.0±1mm; output wire: 2\*18AWG Ø7.7±1mm

# **Packaging Specifications**

Model	Model LF-GOE050YF/YE	
Carton	400*325*140mm (L*W*H)	
Quantity	8 pcs/layer; 2 layers/ctn; 16 pcs/ctn	
Weight	0.41 kg /pc; 7±5% kg/ctn	

# **Transportation & Storage**

- Transportation
- Suitable transportation means: vehicles, boats and aircraft.
- During transportation, there should be awnings for rain protection and sun protection. Civilized loading and unloading are required. There should be no severe vibration or impact.

### Storage

 Storage in accordance with the standard of GB 3873-83. For products which have been stored for more than 1 year, they mustn't be used until they pass the re-inspection.

### Attention

- Please use this product according to its specifications otherwise there may be malfunction.
- Use light fixtures that have not been certified or are not compatible with the LED drivers may cause fire or other hazards.
- Man-made damage, any use beyond the specification and non-original-factory modification are not covered by warranty.

Remark: The final interpretation right of the contents of this data sheet belongs to Lifud Technology Co., Ltd.